# Fact Sheet: Multi-Purpose Services Program Residential Care 2018-19

The Multi-Purpose Services (MPS) Program enables older people living in regional, rural and remote areas to receive the aged care services they need within their own community.

#### **MPS Places**

At 30 June 2019, there were 179 operational MPS across Australia (except ACT), with a total of 3,646 operational flexible aged care places.

State	Services	Residential Places	Home Care Places	Total Places
NSW	64	1,067	119	1,186
VIC	11	359	19	378
QLD	36	450	141	591
WA	38	622	154	776
SA	26	593	14	607
TAS	3	81	21	102
ACT	-	-	-	-
NT	1	4	2	6
Australia	179	3,176	470	3,646

Figure 1: MPS and places, 30 June 2019

## **MPS Funding**

The program is jointly funded by the Australian Government and state and territory governments. In 2018-19, the Australian Government provided aged care funding of \$177.3 million for the MPS Program.

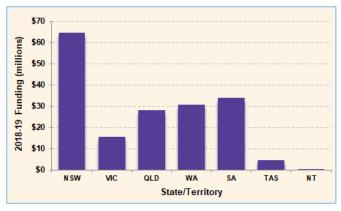


Figure 2: Australian Government MPS Program funding in millions, by state, 2018-19

#### **MPS Client Data Collection**

In 2018-19, data collection improvements were made to the identification of respite and permanent stays. This means that permanent residential client data, including reasons for exit and length of stay, are not directly comparable to data from previous years.

#### **MPS Residential Care Clients**

In 2018-19, a total of 3,917 people received residential and/or respite care through an MPS nationally. 198 clients (5% of total MPS clients compared with 1% of total mainstream residential care clients) identified as Aboriginal or Torres Strait Islander people.

Nearly half of all clients were aged between 85 and 94 years. The average age at entry was 81 years for men and 83 for women, which is similar to mainstream residential care.

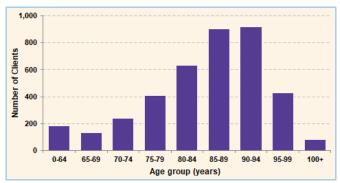


Figure 3: Clients of an MPS receiving residential care, by age, 2018-19

Across 2018-19, occupancy in all MPS nationally was 68%.



Figure 4: MPS residential occupancy, by state, 2018-19

### MPS Client Age and Sex

At 30 June 2019, there were 2,197 people receiving residential and/or respite care in an MPS. Of these clients, 65% were female. Female clients were also, on average, slightly older than males.

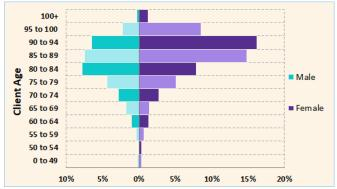


Figure 5: MPS clients receiving residential care, by age and sex, 30 June 2019

#### Remoteness of MPS clients

The MPS Program focuses on providing services to older people in rural and remote areas. As such, more than half of MPS clients using residential care are in outer regional areas and 29% of clients are in remote or very remote areas.

In comparison, at 30 June 2019, 8% of residents in permanent mainstream care were in outer regional or remote areas.

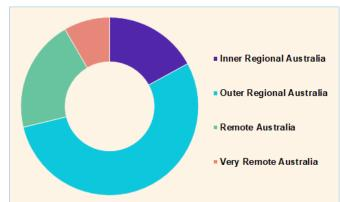


Figure 6: MPS clients receiving residential care, by ABS Remoteness Areas, 2018-19

#### Reasons for exit from MPS

In 2018-19, there were 832 exits by people receiving permanent residential care from an MPS. The highest proportion of exits in this program were due to client death, at 64%.

In comparison, during the same period in mainstream permanent residential aged care, 83% of exits were due to death.

The reasons for exit data excludes respite care episodes. There were 1,774 completed episodes of respite care reported over the year. A client may have more than one episode of respite care in a year.

Data for 2017-18 are not directly comparable to figures published for 2018-19, due to improvements in the data collection for the program.

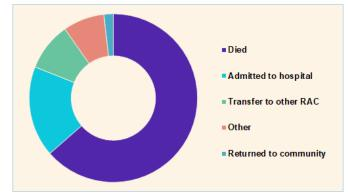


Figure 7: MPS clients who exited a service, by reason, 2018-19

## MPS Length of Stay

The average length of stay for people who left MPS in 2018-19 was slightly over 24 and a half months, compared with 30 months in mainstream residential care.

The average length of stay for MPS clients who died in care during 2018-19 was 31 months.

MPS length of stay data for 2018-19 excludes completed respite episodes, which are typically short.

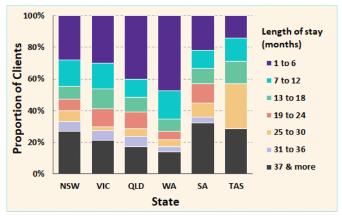


Figure 8: MPS clients' length of stay, by state, 2018-19