



Factsheet **2016–17**

Government spending on aged care

Who funds aged care in Australia?

Aged care services in Australia are funded by governments (federal, state, territory and local governments), non-government organisations (charities, religious and community groups), and personal contributions from those receiving care. Governments subsidise the cost of care and recipients contribute through fees and payments.

Government spending

In 2016–17, governments spent just over \$17 billion on aged care services. The information in this factsheet presents data from the *Report on government services* on the amount spent on aged care by state and territory governments (4% of total government expenditure) and the Australian Government (96%).

What do governments spend money on in aged care?

More than two-thirds (69%) of government funding on aged care was spent on residential aged care, and 25% was spent on home care and support (Figure 1). Flexible care, workforce and service improvement, and assessment and information services accounted for just 5% of total spending.

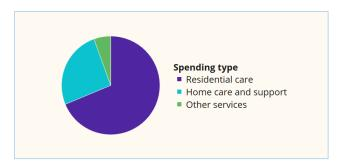


Figure 1: Proportion of government spending on aged care services by spending type, 2016–17

How has government spending on aged care changed over time?

There has been a 21% increase over the past 5 years in the amount governments have spent on aged care, from approximately \$14 billion in 2011–12 to \$17 billion in 2016–17 (Figure 2). These figures have been adjusted for inflation.

Between 2011–12 and 2016–17 there was an increase in spending on home care and support (23%), residential care (24%), and assessment and information services (67%), while the amount spent on flexible care, and workforce and service improvement, decreased (8% and 54%, respectively).

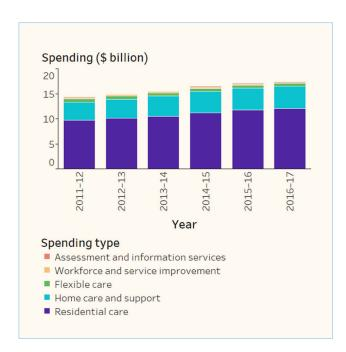


Figure 2: Government spending on aged care services by spending type, 2011–12 to 2016–17

How does government spending vary among states and territories?

South Australia has the highest rate of spending (\$4,891) on aged care services per person in the target population (all people aged 65 years and over and Aboriginal and Torres Strait Islander people aged 50–64 years). Government spending rates per older person in Victoria (\$4,685) were also higher than the national rate (\$4,470) (Figure 3).

Home care and support is emphasised in the Northern Territory

The Northern Territory was the only state or territory to spend more on home care and support than on residential care per person in the target population (\$1,493 compared with \$1,418). In addition, government spending on flexible care and assessment and information services was highest in the Northern Territory (\$703 and \$73 per older person, respectively) (Figure 3).

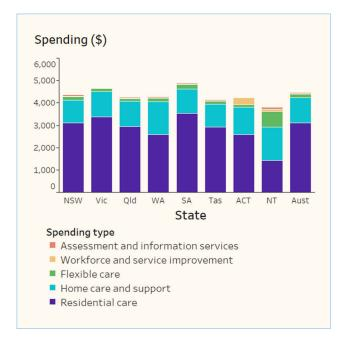


Figure 3: Government spending on aged care services per person in the target population, by state, 2016–17

Where can I find out more?

Report on government services:

Steering Committee for the Review of Government Service Provision 2018. Report on government services 2018: Part F, Chapter 14, aged care services report and attachment tables. Accessed 1 March 2018. Available at: http://www.pc.gov.au/research/ongoing/report-ongovernment-services/2018/community-services/aged-care-services>

© Australian Institute of Health and Welfare 2018



This product, excluding the AIHW and GEN logos, Commonwealth Coat of Arms and any material owned by a third party or protected by a trademark, has been released under a Creative Commons BY 3.0 (CC BY 3.0) licence

(http://creativecommons.org/licenses/by/3.0/au/).

You may distribute, remix and build upon this work. However, you must attribute the AIHW as the copyright holder of the work in compliance with our attribution policy available at <www.aihw.gov.au/copyright/>. The full terms and conditions of this licence are available at <http://creativecommons.org/licenses/by/3.0/au/>.

Suggested citation

Australian Institute of Health and Welfare 2018. GEN fact sheet 2016–17: Government spending on aged care. Canberra: AIHW.

ISBN 978-1-76054-314-3

Any enquiries about copyright and/or this fact sheet should be directed to the Australian Institute of Health and Welfare, GPO Box 570, Canberra ACT 2601, Tel: (02) 6244 1000, Email: info@aihw.gov.au.

Information and data on aged care in Australia

Contact

GPO Box 570, Canberra, ACT 2601 (02) 6244 1000 | GEN@aihw.gov.au

